Statistics Canada Census Information

Produced January 14, 2019

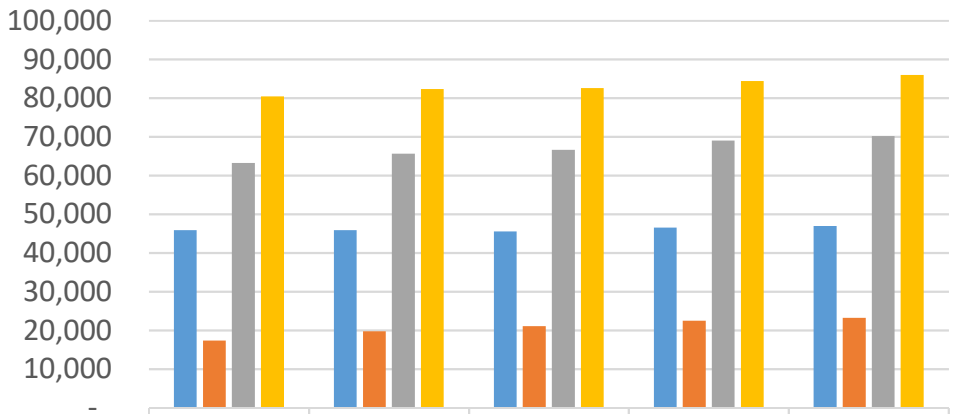

	1996	2001	2006	2011	2016
In the labour force	45,875	45,875	45,540	46,515	46,940
Not in the labour force	17,360	19,765	21,070	22,550	23,215
Total Population 15 +	63,235	65,645	66,610	69,070	70,160
Total Population	80,418	82,310	82,565	84,412	85,935

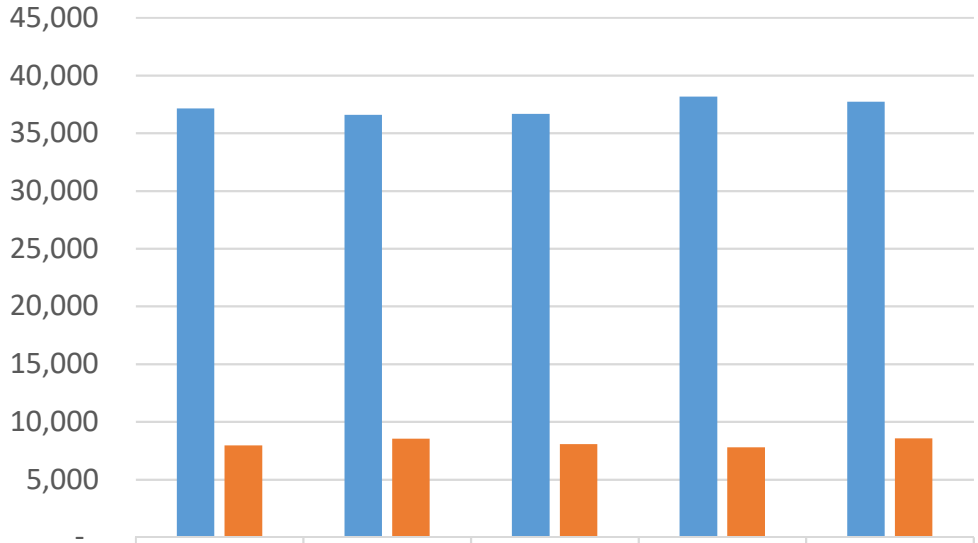

	1996	2001	2006	2011	2016
Employees	37,140	36,580	36,680	38,165	37,735
Total self-employed	7,960	8,530	8,055	7,775	8,555

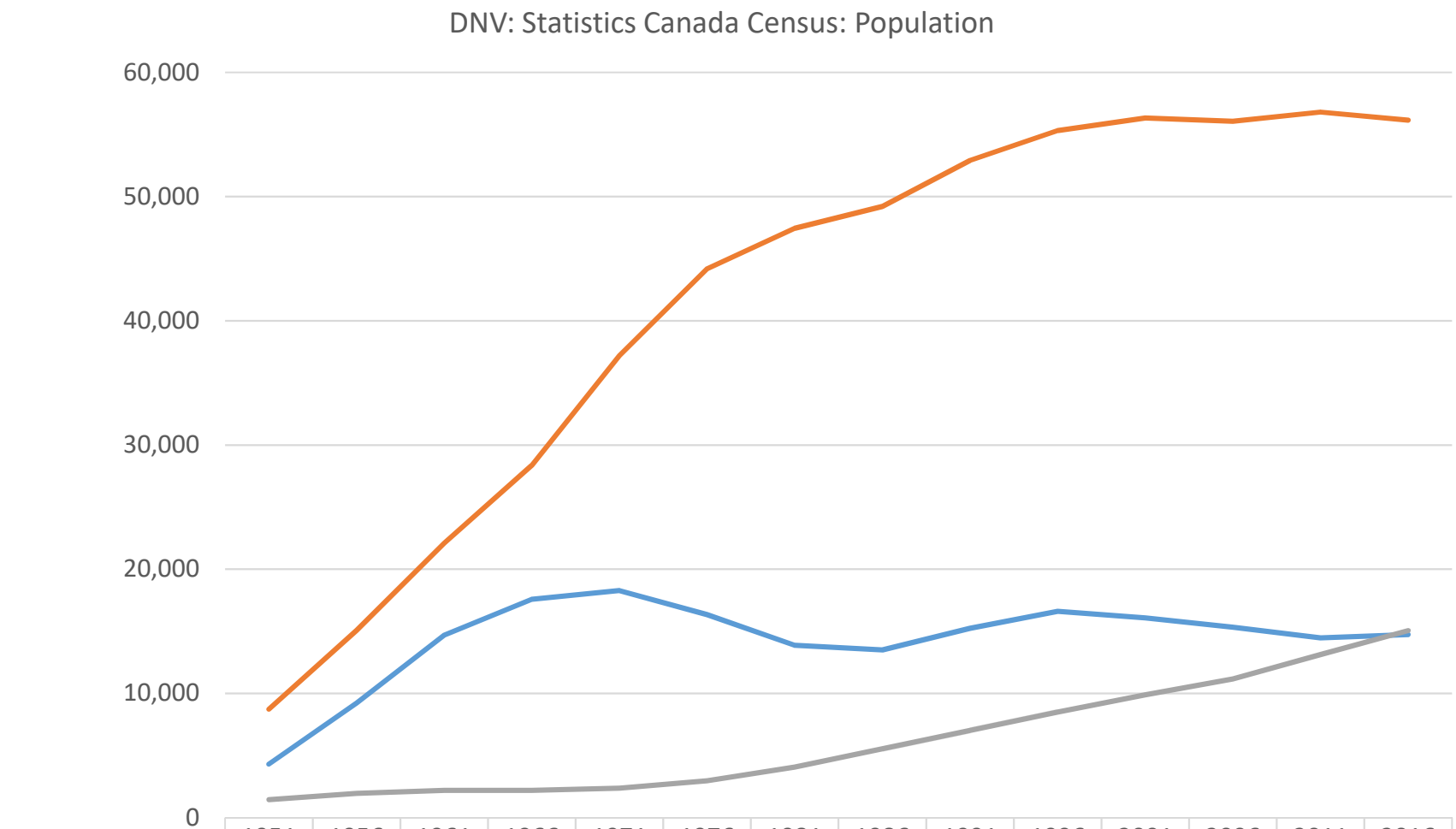

	1951	1956	1961	1966	1971	1976	1981	1986	1991	1996	2001	2006	2011	2016
0 to 14 years	4,302	9,225	14,687	17,574	18,280	16,345	13,865	13,495	15,250	16,605	16,070	15,335	14,470	14,730
15 to 64 years	8,726	15,073	22,096	28,364	37,205	44,180	47,450	49,215	52,910	55,310	56,345	56,070	56,810	56,150
65+ years	1,441	1,954	2,188	2,185	2,375	2,960	4,060	5,535	7,025	8,505	9,890	11,165	13,125	15,055